



A compact, fixed position, direct or indirect accent luminaire used for grazing wall or other accent illumination tasks. The Hakea HA1 is constructed from polished copper or powder-coated aluminium, providing a variety for aesthetic options, making it ideal for use in modern architectural designs. This luminaire features Lumascape's d5 driver technology for advanced dimming and control options.



### Performance

Static White & Color <sup>1</sup>	Lumen Output (lm)	Efficacy (Im/W)	Peak Intensity (cd)	
2,700 K (80 CRI)	_	-	-	
3,000 K (80 CRI) 540		72	7,200	
4,000 K (80 CRI)	556	75	7,400	
Blue	_	-	-	

 $<sup>^{\</sup>rm 1}\,\text{Static}$  white lumen output values are based on 6 W with 14° lens

Beam Angles	14°, 25°, 30°, 40°	

### Electrical

LED Power	6 W
Power Consumption	7.5 W maximum
Input Voltage	Low Voltage 24 Vdc

### Control

Protocols PWM (0-10 V to PWM, DMX to PWM and DALI to PWM converters available)	
--	--

### Physical

Polished copper or powder-coated aluminium		
Wall-mount		
-4 °F to 104 °F (-20 °C to 40 °C)		
≤149 °F (65 °C) <b>HumanTouch</b> ™ compliant		

# Certification & Compliance

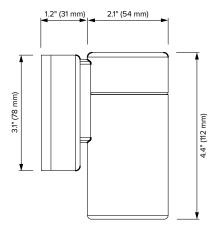
IP Rating	IP65	
Certifications	CE, RCM	








### **Dimensions**

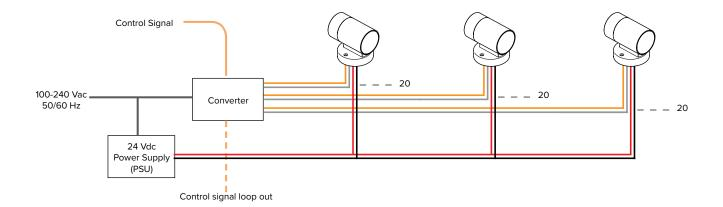




### **Specification Matrix**



### Network Topology – Static Color (DMX/DALI)



#### Up to 20 luminaires per run under the following conditions:

- Up to three (3) individually addressed dimmable channels
- Up to 20 luminaires per dimmable channel
- Luminaires driven by integral LED drivers
- · Luminaires powered through individual power supplies or
- Luminaires powered through LS67100 PWM controller only (up to 100W total)
- Refer to 'Maximum Circuit Load' table for circuit limitations
- · Always observe local electrical codes for branch circuit current limitations

#### **Control Protocols**

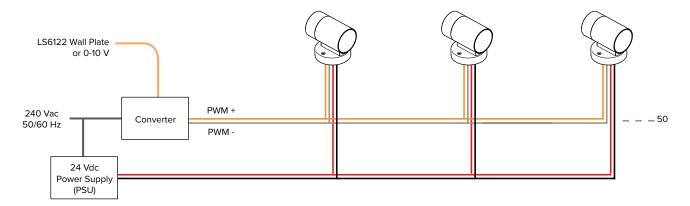


For DMX control signal, use LS67100 DMX to PWM converter



For DALI control signal, use LSLED-RGBDIM-DALI converter

## Network Topology - Static Color (0-10 V)



### Note:

Reversed dimming signal polarity connection at the LS6125-2 is correct. Observe polarity connections in all other locations.

### Up to 50 luminaires per run under the following conditions:

- Stand-alone static color-dimming solution
- Up to 50 luminaires per dimmable channel
- Luminaires driven by integral LED drivers using LS6122 wall plate option
- Luminaires powered through individual or shared power supplies
- Refer to 'Maximum Circuit Load' table for circuit limitations
- · Always observe local electrical codes for branch circuit current limitations

# Control Protocols



For 0-10 V control signal, use LS6125-2 0-10 V to PWM converter

### Maximum Circuit Load

	LSLED40W	LSLED120W	LSLED240W	LSLED320W	LSLED480W	LSLED600W
Output Voltage	24 Vdc	24 Vdc	24 Vdc	24 Vdc	24 Vdc	24 Vdc
Wattage	40 W	120 W	240 W	320 W	480 W	600 W
G411-LED, 6 W	3	11	22	30	45	56